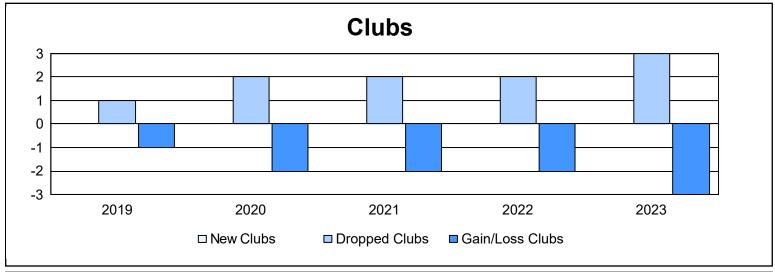
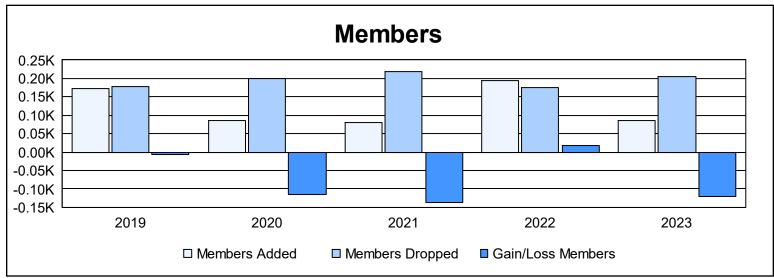
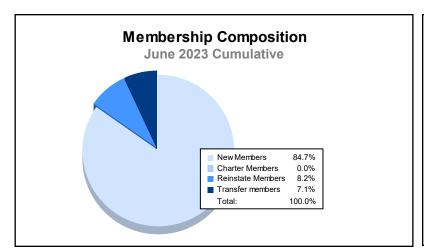
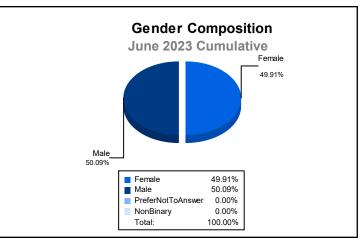
District LD 9 As of June 2023 Cumulative

Year	New Clubs	Dropped Clubs	Gain/ Loss Clubs	New Members	Charter Members	Reinstate Members	Transfer Members	Total Member Added	Total Members Dropped	Gain/ Loss Members
2018-2019	0	1	-1	165	1	2	4	172	178	-6
2019-2020	0	2	-2	80	0	6	0	86	200	-114
2020-2021	0	2	-2	71	0	6	4	81	218	-137
2021-2022	0	2	-2	145	7	42	1	195	176	19
2022-2023	0	3	-3	72	0	7	6	85	205	-120
Average	0	2	-2	107	2	13	3	124	195	-72









MBR0065 Page 2 of 2 5/10/2024 0:27:35PM